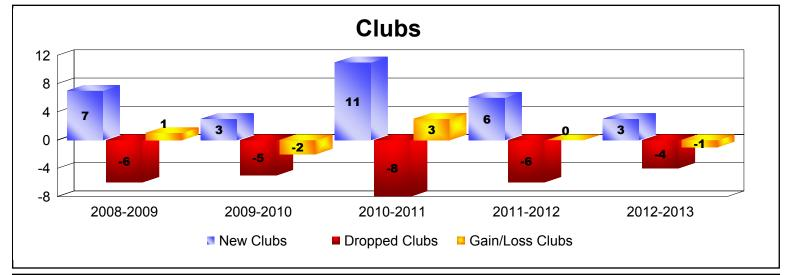
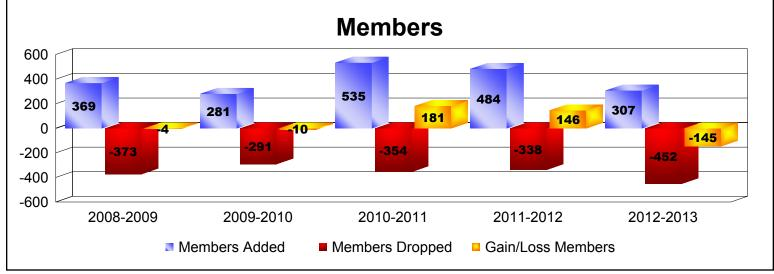
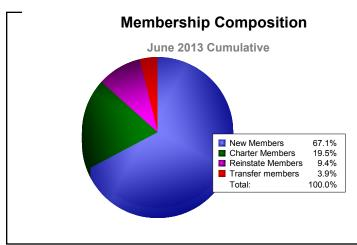
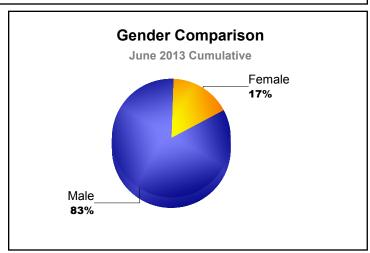
District 324A5 As of June 2013 Cumulative

Year	New Clubs	Dropped Clubs	Gain/ Loss Clubs	New Members	Charter Members	Reinstate Members	Transfer Members	Total Member Added	Total Members Dropped	Gain/ Loss Members
2008-2009	7	-6	1	214	147	7	1	369	-373	-4
2009-2010	3	-5	-2	206	61	9	5	281	-291	-10
2010-2011	11	-8	3	278	236	15	6	535	-354	181
2011-2012	6	-6	0	321	120	35	8	484	-338	146
2012-2013	3	-4	-1	206	60	29	12	307	-452	-145
Average	6	-6	0	245	125	19	6	395	-362	34









MBR0065 Page 1 of 1 9/12/2013 11:19:45AM